Philippine Economic Updates



Economy continues remarkable resilience; positioned to achieve rapid, sustained, and inclusive growth for the medium-term

- GDP expanded by 5.7% in Q1 2024, same as Vietnam but better than China (5.3%), Indonesia (5.1%), and Malaysia (3.9%).
- Agriculture posted growth of 0.4% due to pre-emptive measures to mitigate the impact of El Niño. Industry grew 5.1% driven by manufacturing on improved demand for goods. Services sector grew 6.9% bolstered by the recovery of tourism-related services.
- The turnaround in net exports, which grew 9.5% from -11.8% in Q1 2023 and -14.9% in Q4 2023 was on account of guicker recovery of electronics exports. Meanwhile, domestic demand moderated as household consumption and investments grew at a slower pace due to elevated prices of major food items and less favorable business sentiment. Government consumption also slowed down.
- Government continues to implement strategic actions to alleviate the impact of El Niño and increase domestic production to ensure food security as well as establish mechanisms to empower consumers to combat inflation.
- Government is committed to achieve the growth target of 6.0%-7.0% this year, 6.5%-7.5% in 2025, and 6.5%-8.0% in 2026-2028 as it pushes for strategies to boost economic growth and ensures that the country remains on track with its medium- to long-term goals.

BSP keeps monetary policy settings tight in view of the upside risks to inflation outlook

- Inflation edged higher at 3.8% year-on-year in April from 3.7% in March, consistent with BSP's inflation forecast of 3.5-4.3% for the month. This brings the year-to-date average to 3.4%, still within the Government's 2-4% target range. Inflation is projected to rise temporarily above the target range in the next three months due to the adverse impact of weather conditions on agricultural production and positive base effects.
- Looking ahead, the BSP deems it appropriate to maintain its tight monetary policy settings. The BSP also continues to support the National Government's policies and programs to address supply-side pressures on the prices of key food commodities and remains ready to adjust its monetary policy settings as necessary, in keeping its primary mandate to safeguard price stability.

Philippines' Credit Ratings

As of 13 May 2024

JCR	Affirmed at A-/Stable - Mar 2024					
Fitch	Affirmed at BBB/Stable - Nov 2023					
S&P	Affirmed at BBB+/Stable - Nov 2023					
Moody's	Affirmed at Baa2/Stable - Sep 2022					
R&I	Affirmed at BBB+/Positive - Aug 2023					

Moody's assigns Baa2 ratings to the Philippines' first global USD bond offering for the year

07 May 2024

Macroeconomic Performance

Notwithstanding risks, Moody's views that the Philippines is likely to sustain strong economic growth relative to regional and rating peers amid an uncertain global environment.

Structural Features

Philippines has a low probability of emergence of political stress and escalation of diplomatic tensions that could have a moderate impact on the country's economic and fiscal performance.

Public Finances

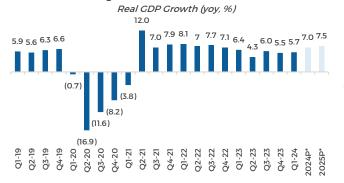
Moody's expects a gradual narrowing of the fiscal deficit, to underpin a moderation in government debt as a share of GDP.

External Finance

As an issuer, Philippines has sustained strong access to domestic and international funding markets and has ample foreigncurrency reserves to weather global capital flow volatility.

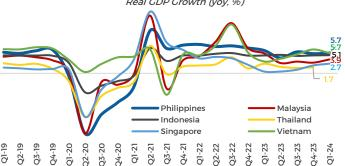
Commitment toward a sustained rapid, solid, and inclusive economy

Sustained solid growth anchored on sound fundamentals



The Philippines remains among the fastest growing economies in Southeast Asia

Real GDP Growth (yoy, %)



BSP maintains tight monetary policy settings amid prevailing conditions 1/



*High end of GDP growth target for 2024 and 2025.

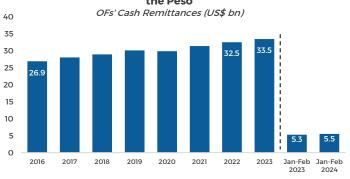
Source: NEDA, DBM, PSA, Bloomberg, BSP, CEIC, and other Central Bank Websites

Headline CPI of Selected ASFAN countries

	ID	MY	PH	SG	TH	VN
Jan-22	2.2	2.3	3.0	4.0	3.2	1.9
Feb-22	2.1	2.2	3.0	4.3	5.3	1.4
Mar-22	2.6	2.2	4.0	5.4	5.7	2.4
Apr-22	3.5	2.3	4.9	5.4	4.6	2.6
May-22	3.6	2.8	5.4	5.6	7.1	2.9
Jun-22	4.3	3.4	6.1	6.7	7.7	3.4
Jul-22	4.9	4.4	6.4	7.0	7.6	3.1
Aug-22	4.7	4.7	6.3	7.5	7.9	
Sep-22	6.0	4.5	6.9	7.5	6.4	3.9
Oct-22	5.7	4.0	7.7	6.7	6.0	4.3
Nov-22	5.4	4.0	8.0	6.7	5.5	
Dec-22	5.5	3.8	8.1	6.5	5.9	4.5
Jan-23	5.1	3.7	8.7	6.6	5.0	4.9
Feb-23	5.4	3.7	8.6	6.3	3.8	4.3
Mar-23	5.0	3.4	7.6		2.8	3.4
Apr-23	4.4	3.3	6.6	5.7	2.7	2.8
May-23	4.1	2.8	6.1	5.1	0.5	2.4
Jun-23	3.5	2.4	5.4	4.5	0.2	2.0
Jul-23	3.1	2.0	4.7	4.1	0.4	2.1
Aug-23	3.4	2.0	5.3	4.0	0.9	3.0
Sep-23	2.3	1.9	6.1	4.1	0.3	3.7
Oct-23	2.6	1.8	4.9	4.7	-0.3	3.6
Nov-23	3.0	1.5		3.6	-0.4	3.4
Dec-23	2.8	1.5	3.9	3.7	-0.8	3.6
Jan-24	2.6	1.5	2.8	2.9	-1.1	3.4
Feb-24	2.8	1.8	3.4	3.4	-0.8	4.0
Mar-24	3.0	1.8	3.7	2.7	-0.5	4.0
Apr-24	3.0	N/A	3.8	N/A	0.2	4.4



Remittances are a strong source of growth and stability for the Peso

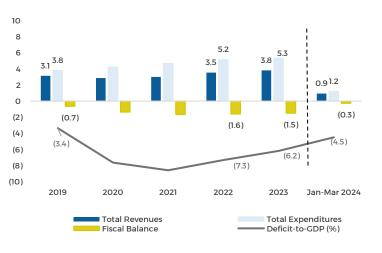


Strong loan expansion led by household consumption

Sectors	Mar 2024 (PHP bn)	Share to Total (Net of RRPs,%)	Growth (%)
Loans to Productive Sector		85.9	7.7
Real Estate Activities	2,429.0	20.6	11.5
Wholesale and Retail Trade, Repair of Motor Vehicles, Motorcycles	1,331.3	11.3	6.6
Manufacturing	1,233.4	10.5	4.9
Electricity, Gas, Steam, and Air-Conditioning Supply	1,301.5	11.0	10.1
Financial and Insurance Activities	981.3	8.3	(4.1)
Construction	507.3	4.3	18.3
Information and Communication	626.6	5.3	7.0
Transportation and Storage	409.2	3.5	14.3
Agriculture, Forestry, and Fishing	215.1	1.8	5.7
Others	1,094.5	9.3	6.9
Loans to Household Consumption	1,324.4	11.2	25.4
Loans to Residents, net of RRP Agreements	11,453.5	97.1	9.5
Loans to Non-Residents	342.3	2.9	9.1
Total Loans to Residents and Non-Residents, net of RR	100.0	9.4	

Efficient mobilization and utilization of resources to help achieve fiscal sustainability

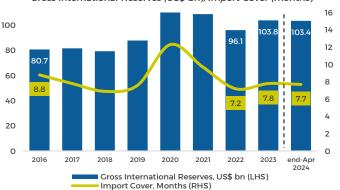
National Government (NG) Expenditure, Revenue, and Deficit (PHP tn)



Note: Figures may not add up due to rounding off

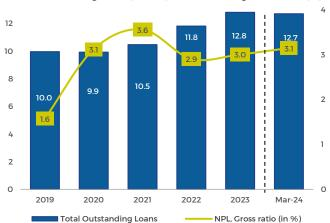
Ample reserves support solid external position

Gross International Reserves (US\$ bn); Import Cover (months)



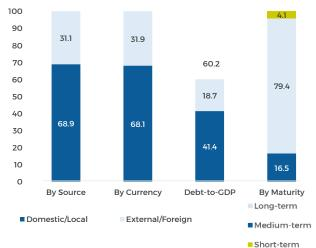
Improving loan demand while keeping asset quality manageable

U/KBs Outstanding Loans (PHP tn), Non-Performing Loans Ratio (%)



Debt structure remains resilient; on track with fiscal consolidation goal

National Government Outstanding Debt as of end-March 2024 (% share)



Note: Figures may not add up due to rounding off

Contact Information

For further information about the Investor Relations Group or the Philippine economy, please contact:

Investor Relations Group Bangko Sentral ng Pilipinas

A. Mabini St. cor. P. Ocampo St. Malate Manila, Philippines 1004 Tel: (632) 8708-7487 / (632) 5303-1581 Email: iro-semu@bsp.gov.ph

Webpage: https://www.bsp.gov.ph/Pages/IRO.aspx

f T

ThinkGrowthThinkPhilippines



#ThinkGrowthPH



InfoIROatBSP

Please subscribe to IRC's Updates through the OR code below:



Disclaimer: If you are not the intended recipient, any unauthorized disclosure, copying, dissemination or use of any of the information is strictly prohibited. This contains data sourced from various Philippine government, multilateral/bilateral, and private sector websites/reports as of May 2024, unless otherwise indicated. These sources have been cited where possible.